

COSMOSIL Application Note Analysis of Mumefural in Mume Fruit Extract

Technical Note

21

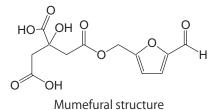
Mumefural is a furylaldehyde found in heated fruit of Prunus mume, commonly referred to as Japanese or Chinese plum. It is known to improve blood flow.⁽¹⁾ Previous research has developed HPLC methods for analysis of mumefural,⁽²⁾ and this application note uses these methods to extract and determine mumefural from Prunus mume flesh extract and pickled plum.

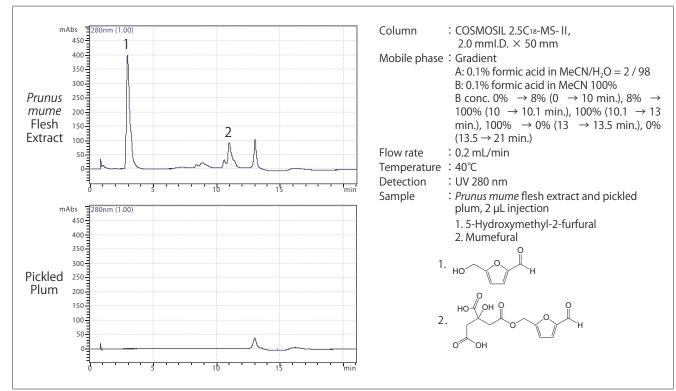
(1) Chuda Y. et al. J. Agric. Food Chem. 47(3), 828-831(1999).
(2) H. Yada et al. (2003) Journal of the Japanese Society for Food Science and Technology 50(4):188-192

About mumefural

Mumefural (MF) is an ester of 5-hydroxymethyl-2-furfural (HMF) and citric acid, and it is abundant in the flesh of *Prunus mume* fruit.

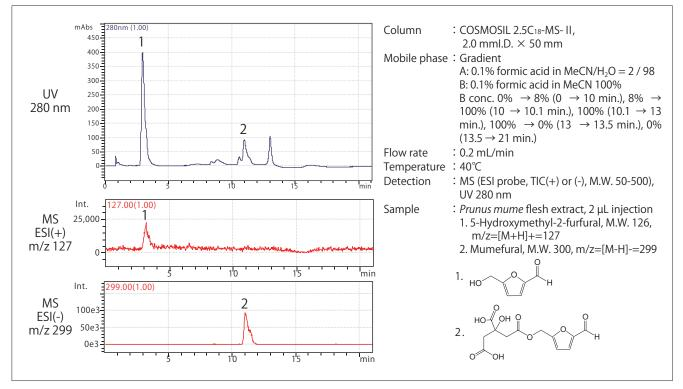
The flesh extract is made by heating the fresh juice until it turns to paste, and it has been used as a folk medicine for its antibacterial and intestine-regulating properties in Japan since the Edo Period. For 1 kg of fruit, about 20 g can be extracted.





HPLC-UV for Prunus mume Flesh Extract and Pickled Plum

Both HMF and MF were found in *Prunus mume* flesh extract. Neither compound was contained in the pickled plums. It is thought that these compounds are not found in pickled plums because the fruit is not heated as part of the pickling process.



Sample Preparation

(1) Prunus mume flesh sample preparation

1 Flesh extract

Mix commercially available *Prunus mume* fruit extract in a bottle.

2 Pickled plum

Scrape flesh off of one pickled plum, and homogenize by crushing and mixing with a microspatula and forceps.

(2) Dissolution

- ① Measure 150 mg of flesh sample into a 15 mL centrifuge tube.
- ② Add 5 mL of Milli-Q[®] water, and vortex sample to homogenize.
- 3 Centrifuge at 6,000 \times g at room temperature for 10 min.

(3) Solid Phase Extraction

- ① Wash an Oasis[®] HLB Plus Cartridge with 5 mL of acetonitrile.
- ② Condition the cartridge with 5 mL of Milli-Q[®] water.
- ③ Load the supernatant from the dissolution procedure onto the cartridge. Push the plunger slowly to adsorb sample.
- ④ Wash the cartridge with 5 mL of Milli-Q water, ensuring that it drains to the last drop.
- (5) Elute the sample using 5 mL of acetonitrile/water (20/80) mixture.
- ⁽⁶⁾ Use the above eluate as sample.

Milli-Q[®] is a registered trademark of Merck KGaA. Oasis[®] is a registered trademark of Waters Technologies Corporation.

For research use only, not intended for diagnostic or drug use.



NACALAI TESQUE, INC.

Nijo Karasuma, Nakagyo-ku, Kyoto 604-0855 JAPAN TEL : +81-(0)75-251-1730 FAX : +81-(0)75-251-1763 Website : www.nacalai.com E-mail : info.intl@nacalai.com